IMPERIAL47

KINGSWAY BUSINESS PARK, JOHN MILNE AVENUE, ROCHDALE OL 16 4NZ

LAST REMAINING UNIT

TO LET NEW BUILD HIGH BAY INDUSTRIAL / DISTRIBUTION UNIT 47,358 SQ FT





READY FOR OCCUPATION

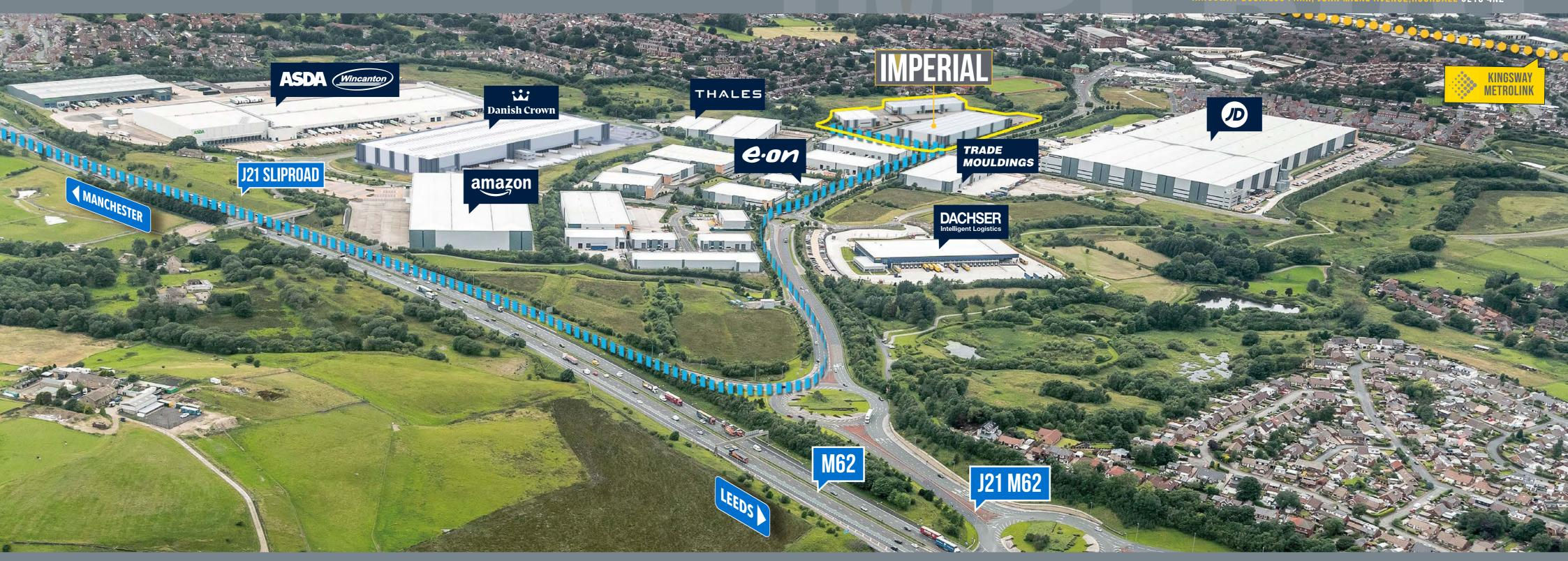
DESCRIPTION

IMPERIAL comprises 3 new build high-bay warehouse / industrial units measuring 47,358 sq ft, 76,418 sq ft and 165,696 sq ft. The scheme is located on Kingsway Business Park, an established premier industrial park in the North West of England, home to over 16 national and international businesses.

The units have been designed to a high specification (Grade A) and IMPERIAL47 is now ready for immediate occupation.

IMPERIAL47

INGSWAY BUSINESS PARK, JOHN MILNE AVENUE, ROCHDALE OL 16 4NZ







1akeuchii



THALES



TRADE MOULDINGS



nobilia



KINGSWAY OCCUPIERS

Kingsway Business Park is occupied by a diverse range of national and international companies including: manufacturing, distribution, energy and bioscience.





A6193 / SIR ISAAC NEWTON WAY LET TO CLELAND MCIVER MASTERPLAN

IMPERIAL47 LE OL 16 4NZ

ACCOMMODATIO

IMPERIAL47

	sq ft	sq m
WAREHOUSE	42,931	3,938
1ST FLOOR OFFICES	4,427	411
TOTAL FLOOR AREA	47.358	4.396



SPECIFICATION









3 DOCK Loading doors



2 LEVEL ACCESS LOADING DOORS



3-PHASE POWER SUPPLY



45m YARD DEPTHS





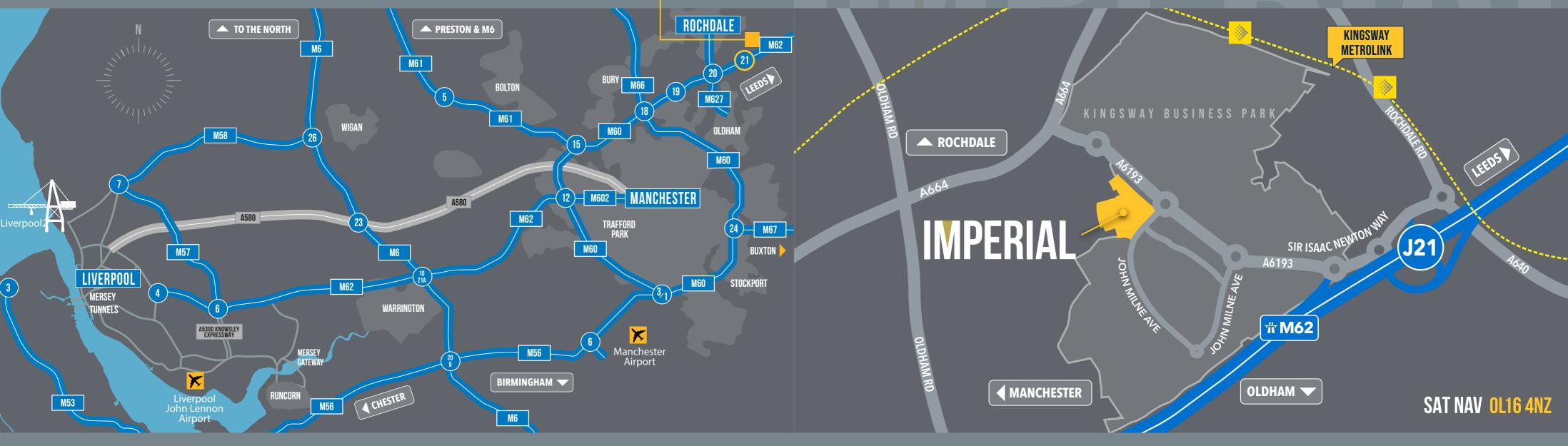


CYCLE SPACES



IMPERIAL47





DRIVE TIMES

MANCHESTER	22 MILES	30 MINS
LEEDS	32 MILES	39 MINS
HULL	87 MILES	97 MINS
LIVERPOOL	45 MILES	60 MINS

BIRMINGHAM	104 MILES	144 MINS
LONDON	226 MILES	240 MINS
SOUTHAMPTON	243 MILES	240 MINS
FELIXSTOWE	243 MILES	243 MINS

LOCATION

Strategically placed between Manchester and Leeds, at Junction 21 M62, Kingsway Business Park is perfectly placed for manufacturing, logistics, and other commercial operations.

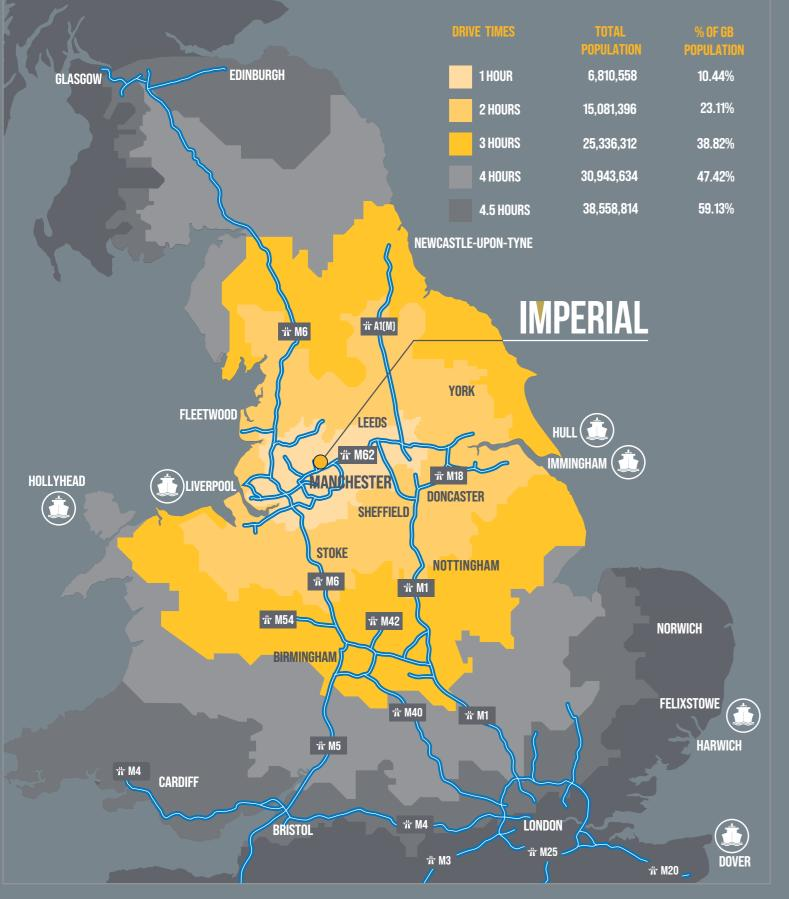
With direct access to the M62 and the M60, M6, M61 M56 and M1 motorways all are within easy reach, Kingsway provides unrivalled access to the rest of the UK. Manchester city centre is just over half an hour's drive away. Leeds can be reached in less than 40 minutes and journeys to Liverpool typically take approximately one hour.

Regular Metrolink tram services to Rochdale, Manchester and further afield run from Kingsway's dedicated Metrolink stop.

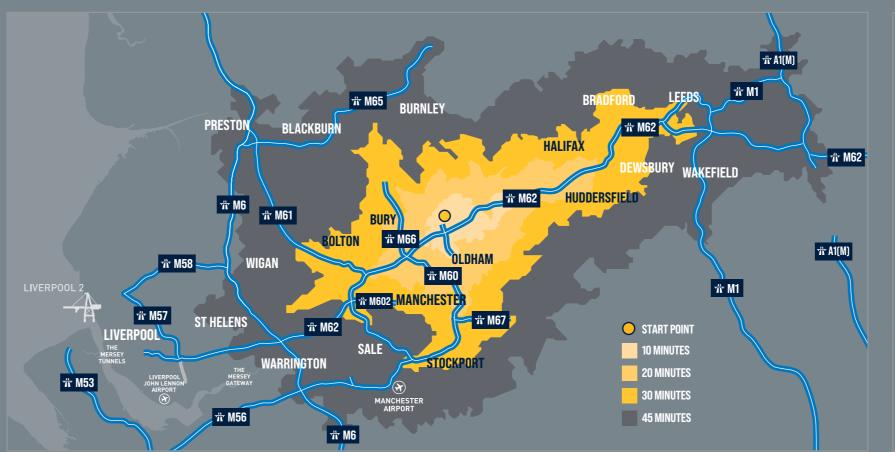
SOURCE AA

DEMOGRAPHICS

HGV DRIVE TIMES



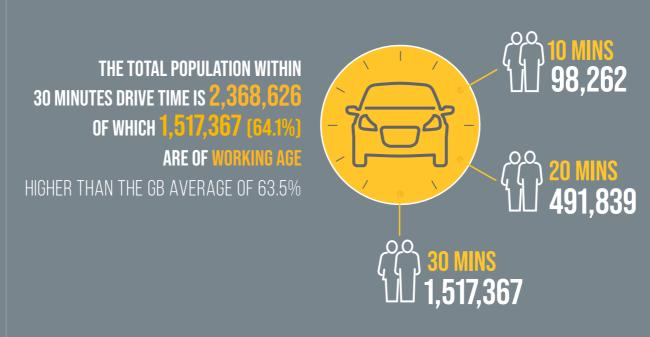
DRIVE TIMES BY CAR



UNEMPLOYMENT % (NOMIS)



TOTAL POPULATION WITHIN 30 MINUTES



AVERAGE SALARIES FOR WAREHOUSE RELATED ROLES





TERMS

The unit is available on a new full repairing and insuring lease.

Quoting rent on application with the agents.

FOR FURTHER INFORMATION

Please contact the joint agents

A development by





james.goode@avisonyoung.com 07891 810 260



Richard.Johnson@jll.com 07980 837 328 Joe.Bostock@jll.com 07933 516 465



07793 119 221 Steve.Capper@cbre.com 07825 862 770

Paul.J.Cook@cbre.com

IMPERIALM62.CO.UK

Misrepresentation Act 1967. Unfair Contract Terms Act 1977 The Property Misdescriptions Act 1991.

These particulars are issued without any responsibility on the part of the agent and are not to be construed as containing any representation or fact upon which any person is entitled to rely. Neither the agents nor any person in their employ has any authority to make or give any representation or warranty whatsoever in relation to the property.

Design - Alphabet Design 07803 218 785. July 2024